
LED STRIPS – LED 2835 – CRI >95 – IP65





Technical details

Product No.	A41A2411CAxx	A41A2416CAxx	A41A2424CAxx
Led Q.ty (LEDs/m)	112	160	240
Led Type	2835	2835	2835
Power (W/M)	10	14,4	21,6
Voltage (V)	24 ±3%	24 ±3%	24 ±3%
Current (mA/M)	417 (8 LED)	600 (8 LED)	900 (8 LED)
CRI	> 95	> 95	> 95
Lenght/Reel (M)	5	5	5
Beam	120°	120°	120°
Water-proof rating	IP65	IP65	IP65

Non-directional or directional light source:	Non-directional (NDLS)
Mains or non-mains light source:	Non-mains (NMLS)
Dimmable:	Only with specific LED drivers
Cables type:	PVC 80°C 20AWG lenght 15cm (single ended)
Pcb material:	COPPER
Tape type:	3M
Energy rating:	F (EU 2019/2015) *
Protection against electric shock:	Class III
Version:	Integral
Safety isolating:	See electronic controlgear
Lumen maintenance factor:	96%
Survival factor:	100%
Nominal lifetime LM-80:	L70 B50 >54000 h
Photobiological Safety (Blue light hazard) according to IEC TR 627778:	Low Risk (RG1 group)

*Energy class is calculated according to Spectrum test measurements



LED STRIPS – LED 2835 – CRI >95 – IP65

Lumens per meter

Color Temperature	A41A2411CAxx	A41A2416CAxx	A41A2424CAxx
2700К	970 lm	1430 lm	2060 lm
3000K	1000 lm	1440 lm	2100 lm
4000K	1080 lm	1590 lm	2380 lm
6500K	1110 lm	1710 lm	2430 lm

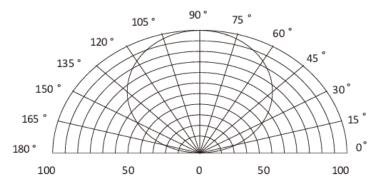
• Due to tolerances of the production process and the electrical components, values for light output and electrical power can vary up to 10%.

Efficacy

Color Temperature	A41A2411CAxx	A41A2416CAxx	A41A2424CAxx
2700К	97 lmW	99 lmW	95 lmW
3000К	100 lmW	100 lmW	97 lmW
4000K	108 lmW	110 lmW	110 lmW
6500K	111 lmW	119 lmW	113 lmW

• Note: "xx"="27"(2700K)/"30"(3000K)/"40"(4000K)/"65"(6500K)

Light distribution



Relative luminous intensity lv %

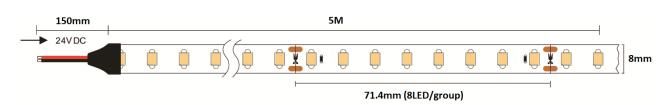
Working conditions

Working Temperature (°C)	-20 ÷ 50	
Storage Temperature (°C)	-30 ÷ 80	
Voltage Range (Vdc)	23 ÷ 25	
Reverse Voltage (Vdc)	25	
Reference temperature (Tc)	80° C	

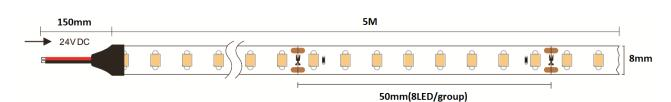


Dimensions

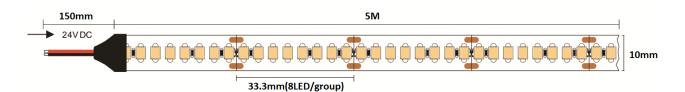
A41A2411CAxx



A41A2416CAxx



A41A2424CAxx



Dimensions	A41A2411CAxx	A41A2416CAxx	A41A2424CAxx	Tolerance
L1(mm)	5000	5000	5000	± 10
L2(mm)	71.4	50	33.3	± 1
L3(mm)	150	150	150	± 5
W1(mm)	8	8	10	± 0.1

Weight/5m reel

A41A2411CAxx 170 gr.	
A41A2416CAxx 180 gr.	
A41A2424CAxx	230 gr.



LED STRIPS – LED 2835 – CRI >95 – IP65

Energy labelling (EU 2019/2015) and Ecodesign (EU 2019/2020) regulations

Part Number	N° EPREL	EU 2019/2015 Energy rating	EU 2019/2020 Compliance
A41A2411CA27 – 2700K	1100888	F	COMPLIANT
A41A2411CA30 – 3000K	1074997	F	COMPLIANT
A41A2411CA40 – 4000K	1074989	F	COMPLIANT
A41A2411CA65 – 6500K	1074983	F	COMPLIANT
A41A2416CA27 – 2700K	1100898	F	COMPLIANT
A41A2416CA30 – 3000K	1074917	F	COMPLIANT
A41A2416CA40 – 4000K	1074907	F	COMPLIANT
A41A2416CA65 – 6500K	1074904	F	COMPLIANT
A41A2424CA27 – 2700K	1074877	F	COMPLIANT
A41A2424CA30 – 3000K	1074870	F	COMPLIANT
A41A2424CA40 – 4000K	1074867	F	COMPLIANT
A41A2424CA65 – 6500K	1121069	F	COMPLIANT

The scan of the QR Code on the energy label of the product refers directly to the description of the model in the EPREL (EU Product Database for Energy Labelling) database, where it is possible to download the energy labels and the information sheet of the product.

In alternative, it is possible to access the database using the model registration number (EPREL ID), which you can obtain from the product supplier.

Just insert in the browser the link https://eprel.ec.europa.eu/screen/product/lightsources/ and add the EPREL ID after the last slash.

Safety warning

- Install in accordance with national standards and local electrical codes.
- This product must be installed and maintained by a qualified electrician.
- Only install it with Class 2 DC constant voltage driver, do not use this product if it does not comply with Class 2 standard.
- The power of drive must meet the output of the rated power, and do not exceed the specified output power.
- Use a cable with rated temperature at least 80 ° C and be certified for external connection of the electrical equipment.
- Improper electrical installation may cause the cable to overheat and cause a fire. Please use a suitable cable between the driver, the lamp, and the controller. When selecting a wire, the voltage and current must meet the rated values.
- The LED module itself and all its components must not be mechanically stressed.
- Assembly must not damage or destroy conducting paths on the circuit board.
- To avoid mechanical damage, the LED modules should be mounted securely to the intended substrate. Heavy vibration should be avoided.



- Installation of LED modules (with power supplies) needs to be made with regard to all applicable electrical and safety standards. Only qualified personnel should be allowed to perform installations.
- Observe correct polarity! Incorrect polarity will lead to no light emission and may cause damage of the LED module.
- Parallel connection is highly recommended as safe electrical operation mode. Serial connection is not recommended. Unbalanced voltage drop can cause hazardous overload and damage the LED module.
- When mounting on metallic or otherwise conductive surfaces, there needs to be an electrical isolation at soldering points between module and the mounting surface.
- Pay attention to ESD steps when mounting the module.
- Please ensure that the power supply is of adequate power to operate the total load.
- Damage by corrosion will not be honored as a materials defect claim. It is the user's responsibility to provide suitable protection against corrosive agents such as moisture and condensation and other harmful elements.
- For applications involving exposure to humidity and dust the module must be protected by a fixture or housing with a suitable protection class.
- This product is not resistant to vulcanization, LED vulcanization damage will not be compensated. It is the responsibility of the user to provide appropriate protection against harmful sulphide components.